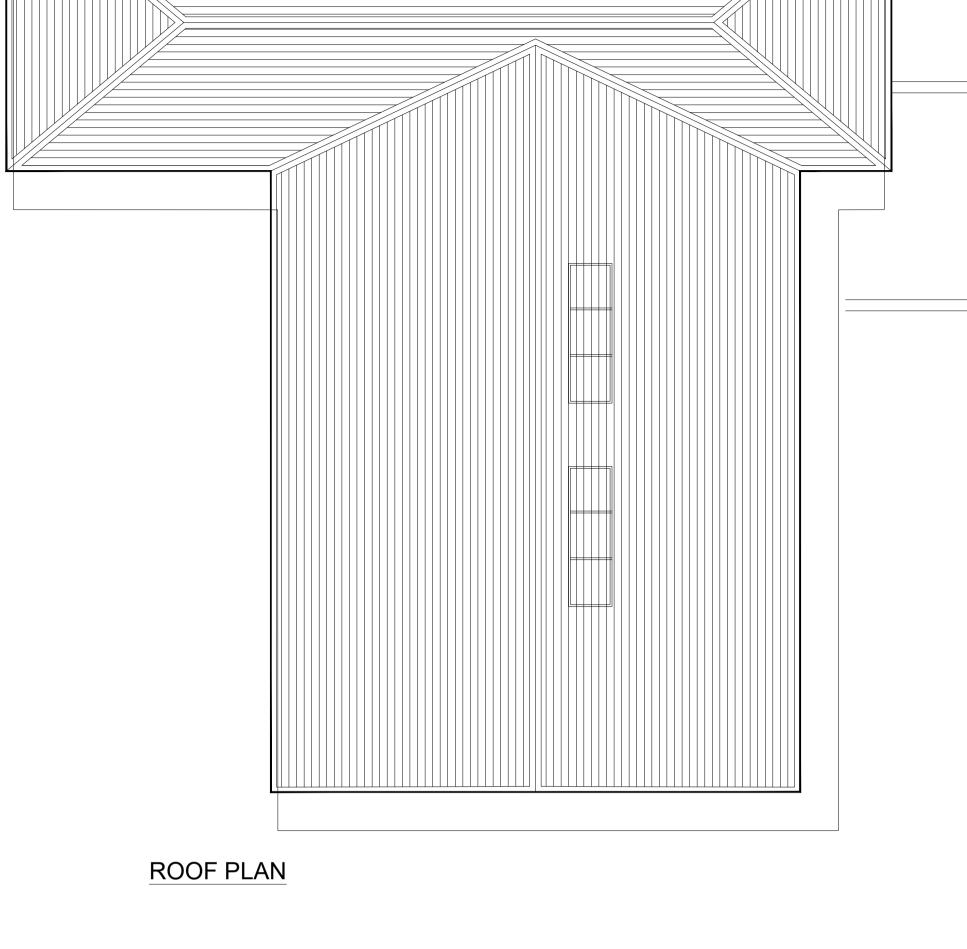
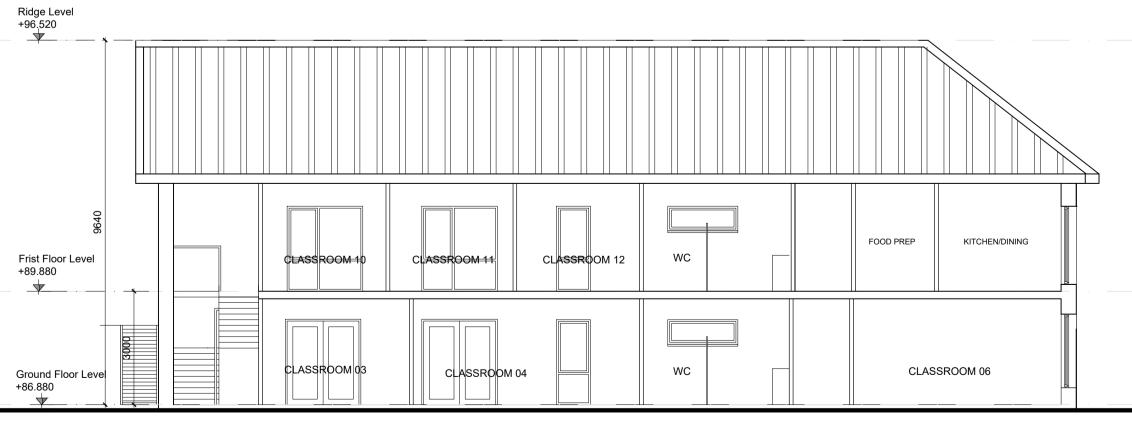
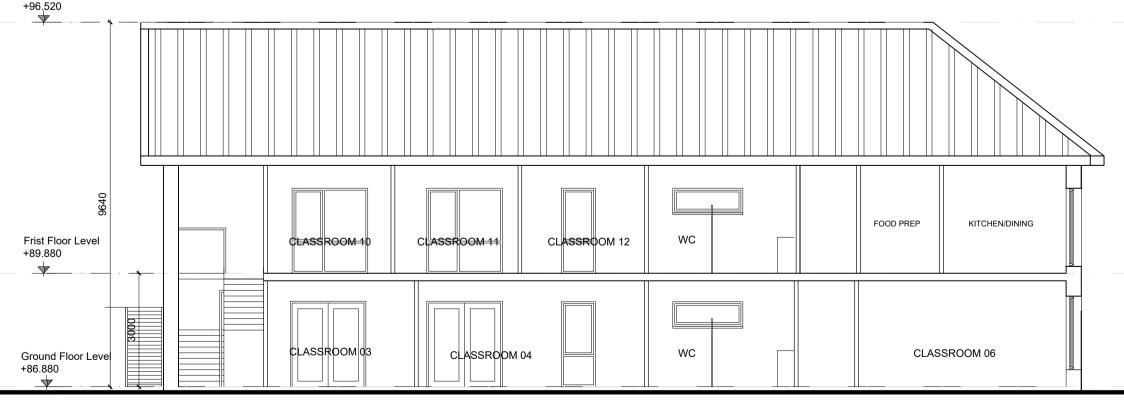


FIRST FLOOR PLAN

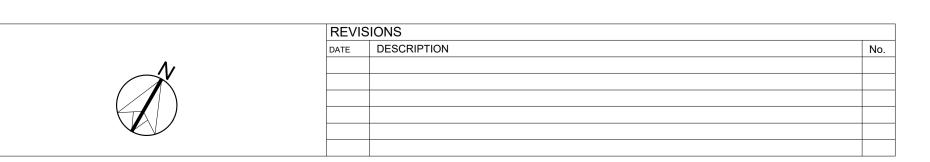








SECTION A-A



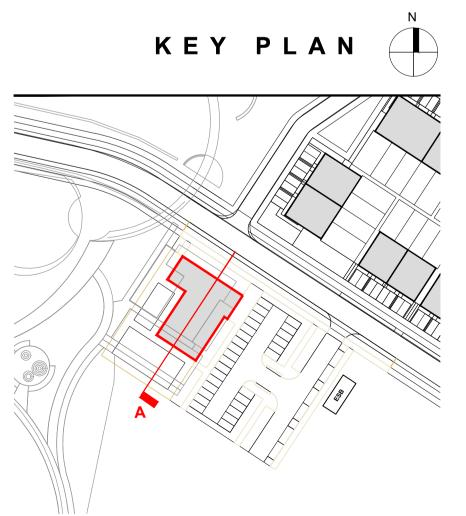
GENERAL NOTES

THIS DRAWING TO BE READ IN CONJUNCTION WITH ARCHITECT'S DRAWINGS, CONSULTANT ENGINEER'S DRAWINGS AND SPECIFICATIONS & LANDSCAPE ARCHITECTS DRAWINGS REFER TO ARCHITECT'S SITE PLAN FOR NORTH ORIENTATION.

LEVELS GIVEN ON DRAWINGS ARE GIVEN TO A LOCAL ABSOLUTE ZERO LEVEL. FOR SPECIFIC LEVELS DEPENDING ON INDIVIDUAL UNIT LOCATION, REFER TO ARCHITECT'S CONTEXT SECTIONS AND ENGINEER'S DRAWINGS WHERE LEVELS ARE ARE ALL GIVEN IN RELATION TO LAND SURVEYOR'S BENCHMARK BASED ON MALIN HEAD DATUM LEVEL.

NOTES ON FINISHES

ROOF :	TO BE FINISHED WITH SEDUM ROOF (MINIMUM 60% COVERAGE) ON SINGLE PLY MEMBRANE OR SIMILAR
WALLS : METAL	TO BE FINISHED IN SELECTED CLAY BRICK WORK, STONE AND CLADDING (TO AREAS)
JOINERY : ALUMINIUM	ALL WINDOWS, DOORS(FRAMES &LEAVES) TO BE UPVC WITH CURTAIN WALLING TO CORES
RAINWATER GOODS :	TO BE UPVC OR PROFILED ALUMINIUM TO SPECIFICATIONS
BALUSTRADES/ RAILINGS :	TO BE GLASS IN GALVANISED MILD STEEL FOR PAINTING



	PROJECT TITLE:	DATE:	DRAWN BY:
	Fassaroe Phase 1, County Wicklow	JAN 22	RS JG
	DRAWING TITLE:	SCALE:	REVISION:
MCORM	CRÉCHE	1:100	
M [©] CROSSAN O ROURKE MANNING ARCHITECTS	First floor plan, roof plan and section	JOB NO:	DRAWING NO:
	1, Grantham Street, Dublin 2, Ireland. Tel: 01-4788700 E-Mail: arch@mcorm.com	15011.1	PL 161